

# **CONTENTS**

Multi-Tool System	4
Multi-Tools - Corded	5
DREMEL Stylo+	5
DREMEL 3000	5
DREMEL 4000	6
DREMEL 4300	6
Multi-Tools - Cordless	7
DREMEL 8220	7
DREMEL Lite	7
Pet Nail Grooming Kit	8
Multi-Tool Accessories	9
Carving / Engraving / Routing	10
Grinding / Sharpening	11
Cleaning / Polishing	11
Cutting	12
Sanding	14
Miscellaneous	15
DREMEL Innovation - EZ System	16

# **CONTENTS**

Multi-Tool Attachments	17
Workstation, Flex-Shaft, Flex-Shaft Tool Holder	17
Plunge Router, Multipurpose and Wall Tile Cutting Kits	18
Wall & Floor Grout Removal Kit, Right Angle, Shaping Platform	19
Detailers Grip, Mini Saw, Chainsaw Sharpening	20
Line & Circle Cutter, Multi-Vise	21
Compact Tool System	22
Compact Tools	23
DREMEL Versa	23
DREMEL Versatip	23
DREMEL Versaflame	24
DREMEL Glue Gun 940	24
DREMEL Glue Gun 930	25
DREMEL Glue Gun 910	25
DREMEL Engraver	26
DREMEL DSM20	26
<b>Compact Tools Accessories &amp; Attachments</b>	27
Versa Accessories	27

# **CONTENTS**

	Versatip, Versaflame & Engraver Accessories	29
	Gluegun Accessories	30
	DSM20 Accessories	30
	DSM20 Attachments	31
Benchtop Tool System		
	DREMEL Moto-Saw	33
	DREMEL Fortiflex	33
	Benchtop Tools Accessories	34
	Moto-Saw Accessories	34
Ins	piration	35
Not	tes	36
Notes		37
Not	tes	38

## **MULTI-TOOL SYSTEM**

#### WHAT IS A MULTI-TOOL?

The Dremel high speed Multi-Tool is an entire system of functional options that centre around a core tool. The Dremel Multi-Tool System comprises of tools, accessories (including EZ SpeedClic) and attachments. This system makes the tool multi-functional, versatile and easy to use. Whether you are an experienced craftsman or beginner this system is perfect for anyone looking for precision for a wide variety of applications.



#### **ACCESSORIES**

Dremel offers you a wide variety of high quality accessories for different applications. To help you select the right accessories, Dremel has created a colour coding system: every colour represents a category of applications. No matter which materials you want to work with, Dremel has a solution for you. The Dremel exclusive EZ Speedclic range allows quick, easy and keyless accessory changes.



#### **ATTACHMENTS**

The Dremel line has many different attachments which makes your Dremel Multi-Tool more versatile. The Dremel attachments expand the usability of your Multi-Tool, so you can do your job with even more precision and ease. Dremel offers attachments to rout, control, cut, saw, sharpen and to reach.





# **MULTI-TOOLS**

#### **CORDED TOOLS**

### **DREMEL STYLO+**

Versatile. Precise.

Made for creatives and crafters.

Variable speed for a wide range of application such as engraving, carving, sanding, grinding, cleaning and polishing

-Separate on/off control for ease of use

Multichuck to quickly change accessories regardless of their size

Light weight, small with
Ergonomic grip for comfort
and control









# DREMEL 3000

Quick. Compact. All-round.

Variable speed - 10,000 - 33,000 RPM: more comfortable and better control when handling

Collet lock: for assisting accessory changes

Integrated hang hook: for hanging the tool on the tool holder or near the project

Innovate EZ Twist Nose Cap: no wrench required for changing accessories









# **MULTI-TOOLS**

### **CORDED TOOLS**

DREMEL4000

Strong. Dynamic. Maximum control. Switch - The on\off switch is controlled separately from the rotary speed.

Scroll - Control the rotary speed from 5,000 to 35,000 RPM with the fully variable speed dial for maximum precision

F7 Twist - No. wrench required for changing accessories

> Motor - Finish even the most demanding precision DIY jobs with ease with the 175 W motor

Flectronic Feedback -Gives extra power when needed to maintain maximum performance







### **DREMEL** 4300

Luminous. Limitless. Max power.

The soft and secure grip reduces vibrations to allow you to work for longer and with greater manoeuvrability

Improved fan

your projects

design means a

quieter and cooler

environment while

you are completing

With a fully adjustable LED light you can complete vour tasks in those difficult corners and dark areas with full visibility

The integrated Multi-Chuck helps to change accessories with ease regardless of the diameter of the accessory









## **MULTI-TOOLS**

#### **CORDLESS TOOLS**

#### **DREMEL** 8220

Cordless. Luminous. Max power.

The separate on / off switch with collet protection prevents accidental activation of the collet lock

360° rotatable LED light - for a clear view, even in dark areas

Innocate EZ Twist
Nose Cap: no wrench
required for changing
accessories

Complete demanding DIY projects with ease - thanks to the compact, powerful 12 V Li-lon battery with only 1 hour charging time. From 5,000 RPM to 35,000 RPM

Recognize the charging status of your tool at a glance from the battery display with 3 LEDs

Integrated with direct stop functionality so the motor stops directly once you turn it off









### **DREMEL** LITE

Easy-to-use. Versatile. Use anywhere.

Easily adjust between the four different speeds with the variable slide switch. 8,000 - 25,000 RPM

Innovate EZ Twist Nose Cap: no wrench required for changing accessories

The ergonomic 360-degree soft grip provides comfort and precision as well as the cordless design

The battery indicator light notifies you when the battery needs to be charged. Recharge with the USB charger and dedicated plug

The 3.6V rechargeable lithium-ion battery (2Ah) provides cordless convenience & peak performance

Compact due to it's small size and low sound making it ideal for lighter duty applications









# **PET GROOMING TOOL**


#### **CORDLESS TOOLS**

#### **DREMEL**

Pet Nail Grooming Kit

Safe and quiet pet nail grinder.

The nail dust guard allows for limited mess as it catches the dust as the nail is grinded



Smooth finish with no risk of cutting too deep. Includes replenishable sanding discs













## **DREMEL MULTI-TOOL ACCESSORIES**

#### **CARVING / ENGRAVING / ROUTING**

Dremel offers high quality carving, engraving and routing accessories for many different applications. Carving and engraving bits are the largest category of Dremel accessories. Their overall sharpness and durability allow them to last a long time when used properly. Router bits are used for edging and grooving wood, and making things like letter signs and picture frames.

#### **GRINDING / SHARPENING**

The accessories in this category have many practical, do-it-yourself applications. They accomplish the everyday, money-saving things like sharpening mower blades, boat propellers and chainsaw blades. They can also deburr, smooth, grind and clean a variety of materials around the home and garden.

#### **CLEANING / POLISHING**

Dremel cleaning and polishing accessories include brushes, felt accessories and rubber points to work on steel, aluminium, brass, silver, gold and plastics.

#### **CUTTING**

Dremel provides two types of cutting accessories for any cutting job; Cut-off wheels and cutting bits.

Cut Off wheels Make it easy to cut or slot bolts, screws, sheet metal, thin wood and plastic. Fiberglass reinforced cut-off wheels are for tough application.

Cutting bits are used with the Dremel cutting guide and cut in a manner similar to spiral saw blades in any direction.

#### **SANDING**

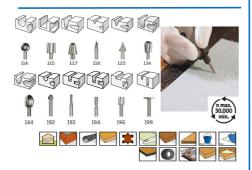
Dremel sanding accessories include sanding drums, bands, discs, flapwheels and abrasive buffs to remove and smoothen material.

#### **COLLETS / MANDRELS / MISCELLANEOUS**

This category features the miscellaneous extras, like drill bits, collets, mandrels and a multichuck. Mandrels are used to mount different accessories, like felt polishing wheels or cut-off wheels. Collets offer the most precise way to hold an accessory in a Multi-Tool. Even at high speeds, under maximum pressure, collets will stay tight.

#### **CARVING / ENGRAVING / ROUTING**

#### 1. High Speed Cutters



### 2. Engraving Cutters



#### 3. Diamond Tips



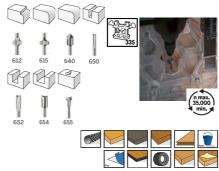
# 4. Tungsten Carbide Cutters



# 5. Tungsten Carbide Toothed Cutters



#### 6. Routers (HSS)



#### **GRINDING / SHARPENING**

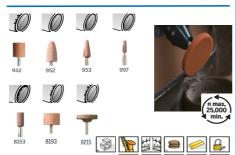
# 1. Dremel EZ SpeedClic: Grinding Wheel







# 2. Aluminum Oxide Grinding Stones



#### 3. Aluminum Oxide Abrasive Point



### 4. Silicon Carbide Grinding Wheels



5. Chainsaw Sharpening Stones



## **CLEANING / POLISHING**

# 1. Rubber Polishing Point



## 2. Impregnated Polishing Wheel







#### 3. Polishing Discs



# 4. Wire and Steel Brushes



#### 5. High-Performance Abrasive Brush



6. Stainless Steel and Brass Brushes




#### **CUTTING**

# 1. Dremel EZ SpeedClic: Starter Set and Cutting Discs



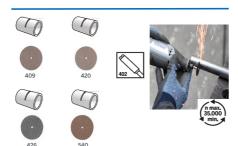
# 2. Dremel EZ SpeedClic: Cutting Disc for Wood



# 3. Dremel EZ SpeedClic: Diamond Cutting Disc



# 4. Cutting Discs





# 5. Cutting / Shaping Wheel



6. Rib / Cross-Cut Blade



7. Spiral Cutting Bits



8. Cutters for Grout Removal



#### **SANDING**

### 1. Dremel EZ SpeedClic: Detail Abrasive Brushes





# 2. Dremel EZ SpeedClic: Finishing Abrasive Buffs





# 3. Dremel EZ SpeedClic: Sanding Mandrel and Sanding Bands





# 4. Sanding Bands



5. Dremel EZ SpeedClic: Abrasive Discs



# 6. Flap Wheels





#### **MISCELLANEOUS**

## 1. Glass Drilling Bits



#### 2. Collet Nuts, Mandrels and Chuck



# 3. Precision Drilling

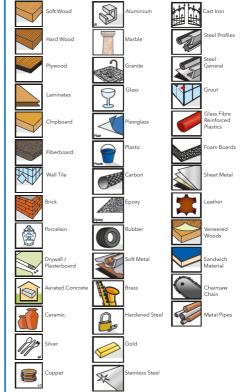




# 3. Precision Drilling



#### **MATERIAL ICONS**



# **DREMEL INNOVATION - EZ SYSTEM**

#### **EZ SPEEDCLIC**

EZ SpeedClic is Dremel's unique quick-change system for rotary tool accessories. The high quality EZ SpeedClic accessories allow for quick, easy and keyless accessory changes, which means less time changing accessories and more time to work on your project for faster completion. These accessories are available for a wide range of applications from cutting to sanding and can be used in a diverse range of materials.













#### **EZ TWIST**

There is no need for a wrench to tighten and loosen the collet when changing accessories, the wrench mechanism is integrated in the nose cap of the tool.









The combined Drill Press and Tool Holder is the perfect solution for stationary working with your Dremel at any angle you want to.

- Holds tool horizontally for polishing, grinding and sanding
- A holder for the tool to use without flex shaft
- Accessory storage
- Depth markings for consistent depth adjustment



#### Flex-Shaft (225)

Ideal attachment for precise, detailed work or hard to reach places. Comfort grip handpiece allows fingertip control to carve, engrave, cut, grind, sand, polish and more. More comfort and less fatigue in longer lasting projects due to small hand piece.



- Integrated shaft lock button for quick and easy accessory changes.
- Comfort and flexibility during use.
- Quick connect attaches your Dremel tool in seconds.



#### Flex-Shaft Tool Holder (2222)

Conveniently suspends your Dremel Multi-Tool above your workbench. Perfect for use with the Flexible Shaft attachment.

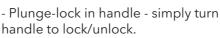
- Clamps to workbenches up to 42 mm thick, and adjusts in height from 300 to 1070 mm.
- Store extra bits on base.







Converts your Dremel tool into a plunge router to rout circles, signs and inlay work, decorative edges and to rout parallel to an edge.



- User can define fully variable depth stops for quick, consistent adjustment of depth.
- Edge guide and circle guide to rout straight lines and perfect circles.



#### **Multipurpose Cutting Kit (565)**

Provides controlled cutting in a variety of materials in any direction.

- Easily attaches to your Dremel tool.
- Easy depth adjustment up to 19 mm material thickness.



### Wall Tile Cutting Kit (566)

Provides controlled cutting in ceramic wall tiles in any direction.

- Easily attaches to your Dremel tool.
- Easy depth adjustment up to 19 mm material thickness.









#### Wall & Floor Grout Removal Kit (568)

Specially developed for removing grout from between wall and floor tiles. The risk of chipping your tiles is greatly reduced compared with manual chiselling.

- Easy depth adjustment.
- Guide keeps bit centered between tiles.

For compatibility please check the compatibility overview on the rear of the packaging.



### **Right Angle Attachment (575)**



Designed to use accessories in right angle for hard to reach places.

- Ball bearings and bevel gears provide smooth and cool operation and guarantee lon-
- Coupling system allows to place the attachment in 12 different directions on your Dremel tool.
- Quick connect attaches your Dremel tool in seconds.



# **Shaping Platform (576)**

ger lifetime.



The Dremel Shaping Platform enables you to sand and grind at perfect 90 and 45 degree angles.

With the included sanding mandrel, sanding band and grinding stone you can start working straight away.





#### **Detailers Grip (577)**

The Dremel Detailer's Grip attachment enables you to have even better control of your Multi-Tool when doing DIY, hobby and craft projects.

With the included stencil template and engraving cutter you can begin working with the detailer's Grip attachment and your Multi-Tool straight away.



#### **Mini Saw Attachment (670)**

Transforms your Dremel tool into a precision circular saw for fine, clear and straight cuts in all sorts of wood with a max working depth of 6.4 mm.



- Perfect for laminate and wood flooring or thin wood plates.
- The safety guard and lower guard makes it safe to use.
- The guide allows to make straight cuts.
- This Mini SawAttachment is easier to use than a hand saw, more precise than a jig saw and fits in tighter spaces than a circular saw.



The fastest, easiest way to sharpen dull, slow-cutting chain saws.



- Works with a variety of different chain sizes.

For compatibility please check the compatibility overview on the rear of the packaging.









### Line & Circle Cutter (678)

Makes perfect holes and straight cuts and easily connects to your Dremel tool

- Included cutting bits are perfect for cuts in drywall, wood and laminate
- Maximum cutting diameter is 30 cm.



#### Multi-Vise (2500)

The Dremel 3-in1 Multi-Vise. Stationary vise, stand alone clamp & Toolholder.

Clamps to any workbench, table or countertop



- Rotates 360° and tilts 50°. Allows approaching the workpiece from a comfortable angle. Jaws may be used with base unit or detached for use as a stand-alone bar clamp.
- Easily accommodates larger work pieces. Stabilises oversize objects and protect delicate pieces from damage.
- Allows round and odd-shaped objects to be held securely.

Allows quick removal of objects from jaws.



# **COMPACT TOOL SYSTEM**

#### WHAT IS A COMPACT TOOL?

Our compact tool system consist of many tools to help you tackle your DIY, cleaning and creative projects. From soldering to gluing to cutting, the possibilities are endless. This system includes the Dremel Versa which is our High Speed Power Cleaner functioning as an oven clearner, bathroom tile or shower glass cleaner, shoe cleaner and much more.



#### **ACCESSORIES**

For every compact tool, whether it's the Versa cleaning tool, to the glue gun, we have accessories for almost all materials / applications you want to do.



#### **ATTACHMENTS**

In the Compact Tool System, we offer a small range of one attachment which is for the DSM20. The Cutting Guide. This attachment helps to enhance the cutting capabilities of the Dremel DSM20.





#### **DREMEL**VERSA

High Speed Power Cleaner - All your Cleaning Supplies in One

Easy power button The Versa is designed to shut off if too muchpressure is applied

> Versatile Perfect for both wet and dry uses




USB charging system A blue light will illuminate while charging, which will turn off once fully charged

Easy pad changing system Align either the backing pad or the brush to the threads on the tool and turn clockwise. For use of a cleaning pad, press the loop side of the pad to the base of the backing pad

#### **DREMEL VERSATIP**

Butane iron - The cordless 6-in-1 gas-torch for hot cutting, soldering, pyrography and more



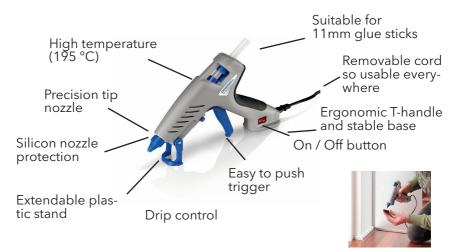
#### **DREMEL** VERSAFLAME

Butane torch - The most versatile stationary burner for both DIY and hobby projects



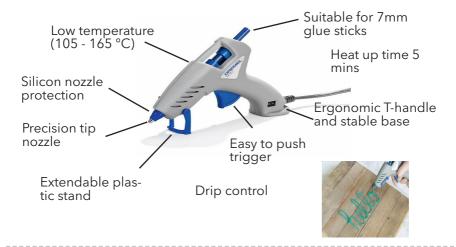
#### **DREMEL GLUE GUN 940**

High temperature glue gun - For all indoor and outdoor DIY applications with the biggest glue output



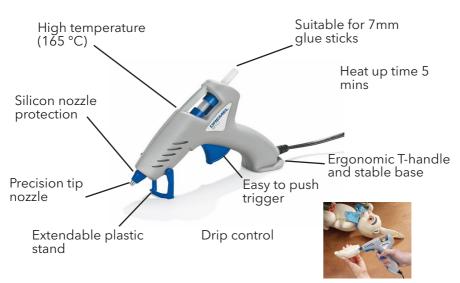
#### **DREMEL** GLUE GUN 930

Dual temperature glue gun - Bring your creativity to the next level with colourful and precise gluing



#### **DREMEL** GLUE GUN 910

Compact glue gun - For intricate and quick gluing in all light DIY jobs



#### **DREMEL**ENGRAVER

Engraver - Precisely engrave a wide variety of materials with optimal depth control



#### DREMELDSM20

Compact saw - For precise, clean and straight cuts with clear line of sight



#### **VERSA ACCESSORIES**

#### **Kitchen Scour Pad (PC367)**

The Kitchen Scour Pad is ideal for removing dirt and food residue from pots and pans and other surfaces.



### **Polishing Pad (PC366)**

Multipurpose Polishing Pad perfect for gently polishing metals, leather and more without leaving any scratches.



#### **Extreme Scour Pad (PC368)**

The Extreme Scour Pad is perfect for cutting through and removing tough stuck-on messes.



#### Foam Pad (PC362)

Multi-purpose accessory for hard surfaces including counter tops, floors, doors, walls, shoes and more.



#### **VERSA ACCESSORIES**

#### Non-Scratch Pad (PC363)

Great for surfaces that require scrubbing without scratching, such as pots, pans, sinks, drains, tubs and more.





#### **Bristle Brush (PC364)**

Perfect for detailed areas or objects that require heavy-duty cleaning, such as grout, grill exteriors, car interiors, exteriors and more.





### **Heavy Duty Pad (PC361)**

Aggressively removes stubborn scum and baked-on food, as well as small surface scratches on your wood furniture.







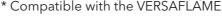
#### **VERSATIP & VERSAFLAME ACCESSORIES**



#### **Soldering Tip 201**

Used to solder, weld, carve, engrave in various materials such as wood, leather and different metals.

The fine point of the tips allow for more precision and control in your soldering work







#### **Cutting Knife 202**

Ideal for cutting, carving and burning decorative designs in wood and leather. Other materials include cutting rope, wax, soap, and foam board.







#### Pyrography set 204

Versatip pyrography tip set can be used to apply different pyrography motifs onto wood and leather. Applications include engraving, drawing, shading, striping and calligraphy.









#### **ENGRAVER ACCESSORIES**



#### **Carbide Engraving Tips 9924**

Designed for normal engraving applications Create fine lines to deep grooves











#### **Diamond Engraving Point 9929**

Designed for hard-surface engraving applications and continuous use







#### **GLUEGUN ACCESSORIES**

#### 7mm & 11mm Glue Sticks



GG01 - 7 mm Multipurpose High Temp Glue Sticks



GG02 -7mm Multipurpose Low Temp Glue Sticks



GG03 -7mm Wood Glue Sticks



GG40 - Glue Pad A flexible heat resistant mat that can be used to catch excessive glue and to create decorative glue design patterns: allow glue to cool and peel it off easily.



GG11 - 11 mm Multipurpose High Temp Glue Sticks



GG13 - 11 mm Wood Glue Sticks



GG05 - 7 mm Colour Sticks

#### **DSM20 ACCESSORIES**



#### **Metal and Plastic Cutting Wheel (DSM510)**

The DSM510 is a reinforced type 1 abrasive cutting wheel which is designed to cut a variety of materials such as metal and plastic.



















#### **Diamond Tile Cutting Wheel (DSM540)**

The DSM540 is a diamond abrasive wheel which is designed for cutting hard materials such as marble, concrete, brick, porcelain and ceramic tile.

















#### Multipurpose Carbide Flush Cutting Wheel (DSM600)

The DSM600 is a multipurpose carbide flush cutting disc. This offset abrasive cutting wheel with carbide grit is designed to cut (straight, plunge and flush) wood and other soft materials.





















#### Multipurpose Carbide Cutting Wheel (DSM500)

The DSM500 is a multipurpose carbide cutting disc. This abrasive cutting wheel with carbide grit is designed for doing straight and plunge cuts in wood and other soft materials.





















#### **Masonry Cutting Wheel (DSM520)**

The DSM520 is a masonry cutting wheel. This reinforced type 1 abrasive cut-off wheel is intended to make cuts in masonry and stone.







### **Cutting Guide (DSM840)**

This attachment helps to enhance the cutting capabilities of the Dremel DSM20. Mitre, bevel and straight cuts are easily achieved in baseboard, trim or molding using the DSM840 Cutting Guide.



# **BENCHTOP TOOL SYSTEM**

#### WHAT IS A BENCHTOP TOOL?

Dremel's benchtop tools help to provide more comfort and ease whilst getting the hardcore jobs done.

Whether its cutting a piece of wood in half or tackling a project that requires both power and precision, the Benchtop tools are an essential to your tool box.



#### **ACCESSORIES**

Offering blades to cut both metal and wood, the Moto-Saw accessories are great for detailed and straight cuts with 4 accessories to choose from!

Multi-Tool accessories are compatible with the Dremel FortiFlex. Making it ideal to use in any project that you need. From sanding to engraving with complete ease.

#### **FORTIFLEX**

The Dremel Fortiflex is a high quality precision tool, consisting of a powerful hanging motor (300W), a patented heavy duty flexible shaft, an exchangeable precision hand piece and a foot pedal for variable speed control (0-20.000rpm). This makes it the ideal tool for stationary projects, like woodworking, jewellery making, stone working, car restoration, or any project where a combination of power and precision is required. The Dremel Fortiflex: power meets precision.

#### **MOTO-SAW**

The Dremel Moto-Saw is a compact and easy-to-use scroll saw for making detailed cuts in different materials. With its range of different saw blades, the Dremel Moto-Saw can handle many different materials easily. Thanks to its detachable fretsaw, it can be used not only stationary but in-hand anywhere. This userfriendly scroll saw is not only easy to store and set-up, but also easy to operate. The Dremel Moto-Saw is the most user-friendly scroll saw.



# **BENCHTOP TOOLS**

#### **DREMEL** MOTO-SAW

Compact scroll saw with detachable fretsaw - Make detailed cuts easily

Dust port adapter keeps line-ofsight clear and work space clean

Detaction for

Fast-clamp base attaches to various tables, benches and surfaces

Variable-speed / control for optimal cutting in a variety of materials

Auto tensioning quick-change mechanism for easy accessory change and optimal blade tensioning

Detachable coping function for handheld use to take the tool to the work piece



#### **DREMEL** FORTIFLEX

Heavy duty flexible shaft - Work precisely for extended periods of time with complete control over your stationary projects

High torque in lower speed range

Variable shank diameter (0.3 - 4.0mm) is suitable for all high quality Dremel accessories

Ultimate precision through low collet run-out

Variable speed

Variable speed control through foot pedal

High powered 300W motor with variable speed 0 -20,000rpm

> Separate foot pedal for single-handed use with anti-slip strips on bottom



## **BENCHTOP TOOLS - ACCESSORIES**

#### **MOTO-SAW ACCESSORIES**

#### **Fine Wood Cutting Saw Blade (MS52)**

Saw blade for detailed cuts in wooden materials. This blade has 7 teeth per centimeter ensuring the finest cutting results.



# General Purpose Wood Cutting Saw Blade (MS51)

Saw blade for straight and large diameter curved cuts in wooden and plastic materials. This blade has 6 teeth per centimeter ensuring a good balance between speed and precision.

### **Metal Cutting Saw Blade (MS53)**

Saw blade for cutting soft sheet metal. This blade has 10 teeth per centimeter ensuring excellent cuts.



#### **Side Cutting Saw Blade (MS50)**

Saw blade for longer cut offs, which are normally limited by the throat depth of the tool. In terms of technical specifications, this blade is identical to the MS51 General Purpose blade, however, its top and bottom parts are 90 degrees twisted. This twist allows a lateral material feed either from left or right, resulting in technically infinite cuts.



# **INSPIRATION**

From detailed product information to project inspiration, you'll find everything on our website and social channels!



# WWW.DREMEL.COM











NOTES	
ITOTES	

NOTES		

NOTEC	
NOTES	
	_
	_
	_
	_

